Winton Back To **Wall Comfort Height Toilet** Suite Standard Seat.

Product Code: 203151



Product Specifications.

WELS rating WELS 4 Star 3.5L Avg Flush

Warranty 20 years - Vitreous china

15 years - Nylon Braided TPSiv Flexible Hoses

10 years - In Wall cisterns

5 years - inlet & outlet valves, seats, link piece,

flush pipe, flush button, fittings

1 year - seals & labour

Colour White

Pan Vitreous china Cistern Vitreous china

Rim Type Rimless

Seat Soft close seat, quick release metal hinges,

toggle fixing kit

Trap Type Universal S & P Set Out

P - Trap 185mm

S - Trap

standard 75 to 170mm

optional 150 to 230mm (optional bend 136002)

Inlet Valve Universal R&T inlet valve suits back and

bottom entry

Outlet Valve 4.5/3L dual flush outlet valve

Includes 203083 Pan

> 203080 Cistern 203082 Seat

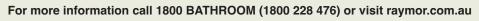
136001 Variance bend

Maintenance

Surfaces should be regularly cleaned with a & Care soft, dampened cloth or sponge with warm,

soapy water or mild detergent only. Do not use abrasive brushes, scourers, cleaners or harsh chlorides or chemicals as these can damage

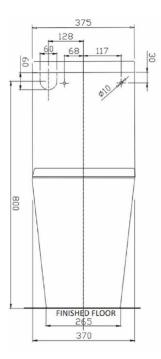
the finish

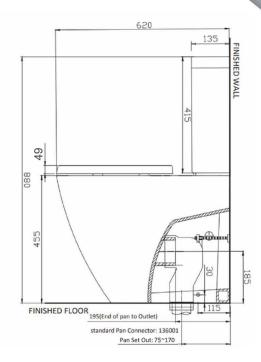




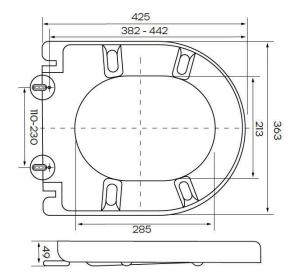
Winton Back To Wall Comfort Height Toilet Suite Standard Seat.

Product Code: 203151

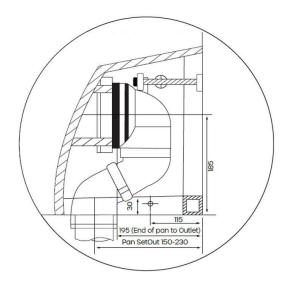




Toilet Seat



Optional Set Out



For more information call 1800 BATHROOM (1800 228 476) or visit raymor.com.au

® Registered trademark of Tradelink. All dimensions are in millimetres. Dimensions are approximate and should be checked against the physical product before installation. Changes may be made to this specification without notice due to our commitment to continual improvement. See raymor.com.au for full warranty details.

All dimensions in mm



