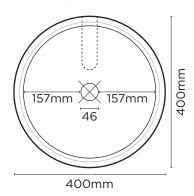




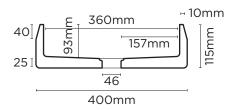
Prism Circle

A Nood favourite, the alluring Prism Basin features an elegant chamfered edge and breathtaking high strength concrete finish.

PLAN VIEW



SECTION VIEW



SPECIFICATIONS

MATERIAL UHP Concrete **FINISH** Matte / Low Sheen

WEIGHT 10kg (22lbs)

DIMENSIONS D400mm x H115mm (D15.75in x H4.53in)

BOWL CAPACITY 8.9L (2.35gal)

TAP HOLE N/A **OVERFLOW** N/A **AVAILABLE**

WASTE RQD 32mm Standard (1 1/4in)

not provided

WARRANTY 24 months **WASTE HOLE SIZE** 46mm (1.8in)

WALL THICKNESS 10mm top edge / 20mm wall **OPTIONS** Surface Mount / Wall Hung /

Stand / Cylinder

Mount before tiling - to timber WALL HANG RQD

frame or masonry wall.

All dimensions are estimate. We suggest waiting until receiving Nood basins before cutting holes in cabinetry items. Colours of concrete may vary slightly.

WALL HUNG BRACKET



8mm aluminium powdercoated. Bracket, fixings, adhesive provided with each wall hung basin purchased.

L365mm x W300mm x H90mm (L14.3in x W11.8in x H3.5in)

THICKNESS

Wall Hang Bracket: 8mm (0.3in) L Bracket: 3mm (0.1in)

WEIGHT

Wall Hang Bracket: 1.76kg (3.88lbs) L Bracket: <250g (0.5lbs)

INSTALLATION

Timber Wall: tiny.cc/udkhlz Masonry Wall: tiny.cc/0gkhlz

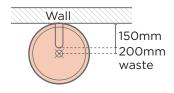
Basin to be mounted after tiling

AVAILABLE COLOURS

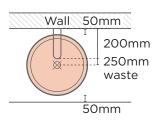


SUGGESTED TAP / FAUCET **POSITION & LENGTH**

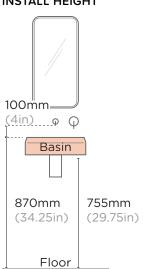
WALL HUNG BASIN



SURFACE MOUNTED BASIN



INSTALL HEIGHT



Prism Circle VANITY LAYOUTS



