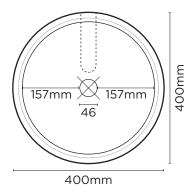
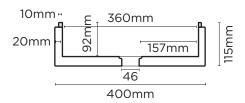




PLAN VIEW



SECTION VIEW



Stepp Circle

The Stepp Basin Circle is a designer's dream. Two toned colours, on trend palettes, elegant curves all creating a high-end, contemporary masterpiece.

SPECIFICATIONS

MATERIAL	UHP Concrete
FINISH	Matte / Low Sheen
WEIGHT	10kg (22lbs)
DIMENSIONS	D400mm x H115mm (D15.75in x H4.53in)
BOWL CAPACITY	8.9L (2.35gal)
TAP HOLE	N/A
OVERFLOW AVAILABLE	N/A
WASTE RQD	32mm Standard (1 1/4in) not provided
WARRANTY	24 months
WASTE HOLE SIZE	46mm (1.8in)
WALL THICKNESS	Stepped Edge 10mm + 10mm
OPTIONS	Surface Mount / Wall Hung / Stand / Cylinder
WALL HANG RQD	Mount before tiling - to timber frame or masonry wall.

All dimensions are estimate. We suggest waiting until receiving Nood basins before cutting holes in cabinetry items. Colours of concrete may vary slightly.

WALL HUNG BRACKET



8mm aluminium powdercoated. Bracket, fixings, adhesive provided with each wall hung basin purchased.

AVAILABLE COLOURS



L365mm x W300mm x H90mm (L14.3in x W11.8in x H3.5in)

THICKNESS Wall Hang Bracket: 8mm (0.3in) L Bracket: 3mm (0.1in)

WEIGHT Wall Hang Bracket: 1.76kg (3.88lbs)

L Bracket: <250g (0.5lbs) INSTALLATION Timber Wall: tiny.cc/udkhlz Masonry

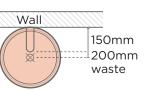
Wall: tiny.cc/0gkhlz

Basin to be mounted after tiling



SUGGESTED TAP / FAUCET **POSITION & LENGTH**

WALL HUNG BASIN



SURFACE MOUNTED BASIN

