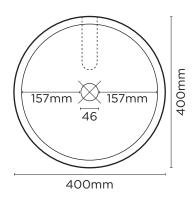




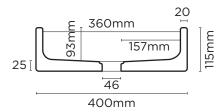
Hoop

With a sleek, thinner wall, the Hoop Basin adds a refined touch to the bathroom.

PLAN VIEW



SECTION VIEW



SPECIFICATIONS

MATERIAL UHP Concrete **FINISH** Matte / Low Sheen

WEIGHT 10kg (22lbs)

DIMENSIONS D400mm x H115mm

(D15in x H4in)

BOWL CAPACITY 8.9L (2.35gal)

TAP HOLE N/A **OVERFLOW** N/A **AVAILABLE**

WASTE RQD 32mm Standard (1 1/4in)

not provided

WARRANTY 24 months **WASTE HOLE SIZE** 46mm (1.8in) WALL THICKNESS 20mm

OPTIONS Surface Mount / Wall Hung /

Stand / Cylinder

WALL HANG RQD Mount before tiling - to timber

frame or masonry wall.

All dimensions are estimate. We suggest waiting until receiving Nood basins before cutting holes in cabinetry items. Colours of concrete may vary slightly.

WALL HUNG BRACKET



8mm aluminium powdercoated. Bracket, fixings, adhesive provided with each wall hung basin purchased.

L365mm x W300mm x H90mm (L14.3in x W11.8in x H3.5in)

THICKNESS

Wall Hang Bracket: 8mm (0.3in) L Bracket: 3mm (0.1in)

Wall Hang Bracket: 1.76kg (3.88lbs) L Bracket: <250g (0.5lbs)

INSTALLATION

Timber Wall: tiny.cc/udkhlz Masonry Wall: tiny.cc/0gkhlz

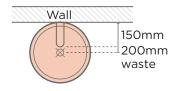
Basin to be mounted after tiling.

AVAILABLE COLOURS

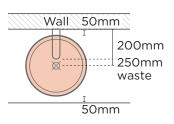


SUGGESTED TAP / FAUCET **POSITION & LENGTH**

WALL HUNG BASIN



SURFACE MOUNTED BASIN



INSTALL HEIGHT

