BOILING WATER



Ready when you are





CONTENTS

MAXI™ RANGE	4
MAXI 3™	
MAXI 4™	
LAZER® RANGE	8
Eco	
Commercial	
Office	
PRODUCT SELECTOR	12
BOILING WATER EXTRAS	13
TECHNICAL INFORMATION	14
WARRANTIES	16

TRUST RHEEM

Rheem has been a trusted name in manufacturing in Australia for over 80 years.

Our range of boiling water appliances are ideal for a variety of settings — from the corporate boardroom and the staffroom to your kitchen bench – we have an option to meet your requirements.

At Rheem we continue to research and develop hot water products for the changing needs of our consumers with a focus on:

- safety
- reliability
- energy efficiency
- cost effectiveness
- environmental responsibility

Whether it be wall mounted (above bench) or installed at your sink or benchtop, filtered and instant boiling water is at your fingertips. With a range of capacities – there is a Rheem appliance to suit your needs.

MAXI 3TM







Install over sink or sink free (kit required)

Filtered boiling and chilled water, delivering up to 165* cups of boiling water and 180 glasses* of chilled water per hour

FEATURES

Clean filtered water

MAXI[™] features a superior 5 micron filter to reduce impurities, chlorine taste as well as lime-scale build-up. A warning light indicates when the filter needs to be easily replaced.

Energy saving

The seven day timer with programmable sleep mode means your appliance only uses power when needed without compromising on delivery. There is also the ability to set your boiling water temperature between 70-99°C.

Safe to use

Implementing the safety lock for two-finger operation provides extra safety for staff, children and those more at risk. The no-splash, drip-free tap also provides safety at every step of operation.

Hands-free function

Just click the red or blue lever up for continuous boiling or chilled water to fill larger jugs or containers safely.

Auto-calibration

The unique auto-calibration function means the appliance will automatically calibrate to the set temperature dependent on height above sea level to provide the perfect temperature hot water.

Available tap designs


MAXI 3^{TM} is available in two dispenser tap designs — Aqua $^{\mathsf{TM}}$ and Azure $^{\mathsf{TM}}$.





FLEXIBLE INSTALLATION

MAXI features modular under-bench heating and chiller units which provide better options for installation. The sink free kit enables the tap to be installed on a bench top or boardroom cabinet without a sink (cold water suppy and waste required).



OPTIONS

Pumped Chiller

With chiller — the product provides filtered boiling and filtered chilled water.

Without chiller — the product provides filtered boiling and filtered ambient water.

Each chiller supplied with ventilation kit for discreet kick-board mounting.

Chiller only suitable for use with Rheem MAXI™.



Sink free kits

Allows for bench top installation where no sink is installed (cold water supply and waste required).

Kit includes:

- Tap extension barrel 60mm for ease when filling tall jugs and glasses
- Drain fitting
- Separate drain tray and grate (both designs) or combined solid base (Azure[™] only)



317453 Aqua™ Split Sink Free + extension kit



319042 Azure™ Split Sink Free + extension kit



319047 Azure™ Base Sink Free + extension kit

MAXI 4^m









Install over sink only

More filtered boiling and chilled water than comparable competitors, as well as hot and cold water from the compact under-bench unit

FEATURES

Delivers more

Delivers 165 cups of boiling water per hour or 57 litres of hot/mixed water per hour (50°C) — refer page 14.

Less plumbing needed

Works independently from your existing hot water system — cold water supply only required.

Design options

MAXI $4^{\text{\tiny TM}}$ is available in two dispenser tap designs — AquaTM and Azure. Also available in two mixer tap designs — Style and Designer.

Clean filtered water

MAXI[™] features a superior 5 micron filter to reduce impurities, chlorine taste as well as lime-scale build-up. A warning light indicates when the filter needs to be easily replaced.

Energy saving

The seven day timer with programmable sleep mode means your appliance only uses power when needed without compromising on delivery. There is also the ability to set your boiling water temperature between 70-99°C.

Safe to use

Implementing the safety lock for two-finger operation provides extra safety for staff, children and those more at risk. The no-splash, drip-free tap also provides safety at every step of operation.

Hands-free function

Just click the red or blue lever up for continuous boiling or chilled water to fill larger jugs or containers safely.


Compact installation

Designed as a unique split system for flexible installation in tight spaces.

Plus







OPTION

Pumped Chiller

With chiller — the product provides filtered boiling, filtered chilled, hot and cold water.

Without chiller — the product provides filtered boiling, filtered ambient, hot and cold water.

Each chiller supplied with ventilation kit for discreet kick-board mounting.

Chiller only suitable for use with Rheem MAXI $\stackrel{\scriptscriptstyle\mathsf{TM}}{\cdot}$

THE LAZER® RANGE

FEATURES

Energy efficient

The Lazer® Office and Commercial appliances feature a seven-day programmable timer which allows the unit to be programmed to turn off when it's not needed. A selectable sleep mode will turn the unit off if it has not been used for a set period of time. The Lazer® Eco features an 'Eco Mode' which when activated turns the unit off 2 hours after use to reduce unnecessary power consumption.

Safety first

At Rheem, safety is always an important consideration in our designs. Lazer® Eco and Commercial models feature the option of the Rheem Safety Tap. Retro-fitted to any Lazer® Eco or Commercial unit, the safety tap prevents accidental dispensing with its 3-step action. The Lazer® Office unit has an integrated tap with push button activation. All Lazer® units have been designed with automatic safety devices to safeguard the unit from boiling dry.

Installation

The mounting bracket is easily mounted on the wall above your sink or benchtop. This allows for quick installation and easy removal when service or maintenance is required. Mounting brackets come standard with the Lazer® Office range and is an optional extra for the Lazer® Eco 3L and 5L units.

Auto-calibration

Auto-calibration of the boiling point for the altitude at which the unit is installed ensures that you get boiling water every time. The set point temperature can also be manually adjusted between 70-99°C if required.

Filter kit

All Rheem Lazer® products can be connected with the optional remote filter kit for clean, crisp water delivery. Both the Lazer® Office and Lazer® Commercial appliances will alert via the display when the filter needs replacing.







Lazer® Eco

Lazer® Commercial

Lazer® Office

LAZER® ECO



Energy saving



A popular model, the Lazer® Eco is a cost-effective boiling water appliance designed for a wide range of installations, such as the workplace or sports club.

Economic at its core

An easy to use appliance with a one-touch button to switch on 'Eco Mode' which automatically turns the unit to sleep two hours after use reducing power consumption.

The indicator light shows red when heating and green when conserving energy so you can see what it's doing at a glance. 'Eco Mode' can reduce energy use by up to 40 percent.**

The white powder coat finish is easy to clean and the Lazer® Eco comes in 3, 5, and 7.5-litre models, delivering a maximum of 184 cups* per hour of ready to use boiling water (depending on model).

Rheem Lazer® Eco

- Available in 3, 5 and 7.5L capacities
- Eco Mode button control
- Indicator light changes colour, so you know at a glance when it's heating or in Eco Mode
- Optional safety tap available

Refer to page 15 for specifications

Easy to clean white powder coat finish

Max 184 cups* per hour	3L — 7.5L	Wall mounted

Cup size 170ml

^{**}Potential energy consumption savings values are approximate and provided for general reference purposes only. Actual heat loss reductions will vary depending on the system installed, regional temperatures, geographical location and other factors.

LAZER® COMMERCIAL



High capacity



The Rheem Lazer® Commercial is a high flow capacity boiling water appliance designed for busy spaces, such as commercial kitchens, workplaces and sports clubs. The Lazer® Commercial range has capacities of 7.5, 10, 15, 25 and 40 litres which can deliver between 50 and a maximum of 506 cups* of boiling water per hour.

Easy operation and energy efficient

These units feature a user-friendly timer and surface-integrated controls that leave the exterior smooth for cleaning. The control functions automatically return to your settings after a power cut.

The seven-day timer turns energy off when boiling water isn't needed, while sleep mode shuts down the system when it hasn't been used for a set period of time.

Extra features

An automatic safety system stops the unit from boiling dry, while auto-calibration ensures the boiling point is right at any altitude. The high flow tap offers faster filling making this the perfect choice for your busy space.

Rheem Lazer® Commercial

- Delivers a maximum of 506 cups* per hour (depending on model)
- Fast flow tap
- Available in powder coat white and brushed stainless steel
- Easy clean
- Large range of capacities available
- Safety Tap (optional)

Max 506 cups* per hour 7.5L — 40L Wall mounted

Refer to page 15 for specifications

*Cup size 170ml

LAZER® OFFICE



Stylish and efficient



An attractive asset to any workspace kitchen. Rheem Lazer® Office is packed with performance features and has a modern, sophisticated look. It is available in two stylish finishes — powder coat white and easy clean brushed stainless steel.

With an integrated tap, this smaller appliance is a perfect fit for many workplaces. It also features automatic calibration of the boiling point for the altitude at which the unit is installed. In addition, a wall bracket is supplied for easy installation.

Seven day timer

The built-in, seven-day timer ensures there is boiling water ready when you need it and saves energy when no one is around. The sleep mode, when activated, automatically shuts down the Lazer® Office if it hasn't been used for aprogrammed period of time.

Rheem Lazer® Office

- Available in 3 and 5 litre capacities
- Delivers up to a maximum of 169 cups* of boiling water per/hr
- Finished in powder coat white or brushed stainless steel
- Integrated tap
- · Easy clean
- Mounting bracket supplied

Max 169 cups* per hour

3L and 5L \

Wall mounted

Refer to page 15 for specifications

^{*}Cup size 170ml

WHICH RHEEM PRODUCT IS RIGHT FOR ME?









UNDERBENCH — BOILING WATER APPLIANCES

EACH MAXI SUGGESTED FOR 40 TO 60 PEOPLE

































MAXI 3[™] AZURE[™] FB165-AZ























MAXI 4™ AZURE™ + DESIGNER FBCH165/180-AZD















MAXI 4[™] AZURE[™] + DESIGNER FBH165-AZD

WALL MOUNTED — BOILING WATER APPLIANCES



LAZER® OFFICE — 3L LAZER® OFFICE — 5L

70103W-AU — White 70103S-AU — Stainless Steel Max 120 cups p/hr* UP TO 20 PEOPLE

70105W-AU — White 70105S-AU — Stainless Steel Max 169 cups p/hr* UP TO 35 PEOPLE

Worth considering?

Gain cost advantages by replacing the staffroom jug or kettle with a Rheem Boiling Water appliance. If you have over 20 staff and each person drinks 3 cups of tea or coffee a day, think of the time saved and increased productivity.



LAZER® ECO — 3L

70303W-AU — White Max 120 cups p/hr* UP TO 20 PEOPLE

LAZER® ECO — 5L

70305W-AU — White Max 169 cups p/hr* UP TO 35 PEOPLE

LAZER® ECO — 7.5L

70307W-AU — White Max 184 cups p/hr* UP TO 50 PEOPLE



LAZER® COMMERCIAL — 7.5L

70207W-AU — White 70207S-AU — Stainless Steel Max 184 cups p/hr* UP TO 50 PEOPLE

LAZER® COMMERCIAL — 10L

70210W-AU — White 70210S-AU — Stainless Steel Max 194 cups p/hr* UP TO 65 PEOPLE

LAZER® COMMERCIAL — 15L

70215W-AU — White 70215S-AU — Stainless Steel Max 224 cups p/hr* UP TO 90 PEOPLE

LAZER® COMMERCIAL — 25L

70225W-AU — White 70225S-AU — Stainless Steel Max 351 cups p/hr* UP TO 150 PEOPLE

LAZER® COMMERCIAL — 40L

70240W-AII - White 70240S-AU — Stainless Steel Max 506 cups p/hr* UP TO 250 PEOPLE

BOILING WATER EXTRAS



317453

Aqua™ Split Sink Free + extension kit



319042

Azure[™] Split Sink Free + extension kit



319047

Azure™ Base Sink Free + extension kit



UBWC-125

Pumped chiller (includes ventilation kit)



RETROFIT **MOUNTING BRACKET**

318961 - 3L Lazer® Eco 318962 - 5L Lazer® Eco



317327

5 micron remote filter kit for Rheem Lazer® products



317067

5 micron replacement filter for Rheem MAXI products



SAFETY TAP

319068 - Lazer® Commercial



SAFETY TAP

319069 - Lazer® Eco

^{*}Total of initial delivery and recovery per/hr (cup size 170ml)

RHEEM MAXI™ SERIES PRODUCT DATA

Aqua™Tap	
Azure™Tap	
Delivery – 1 hour (cups)	Cups ¹
Delivery – 1 hour (Litres @ 50°C)	Litres
Weight empty	kg
Weight full	kg
Min water pressure	kPa
Max water pressure	kPa
Electrical rating	
Input	W
Electrical connections	
Plumbing connections	
Sound Pressure ²	dB(A)
Dimensions	
A – Width	mm
B – Depth	mm
C — Height	mm

MAX	(13™
FILTERED, BOI	LING, CHILLED
FBC165	/180-AQ
FBC165	/180-AZ
BOILING WATER	CHILLED WATER
1654	180³
-	_
12	17
18	23
10	00
10	00
220-240	/AC 50Hz
1800	200
10 amp 3 pin	plug and flex
R1/2 (BSPM)
-	50
175	250
460	430
405	320

MAXI 4™								
FILTERED, BOILING, CHILLED, HOT								
FBCH165/180-AQS								
	FBCH165/180-AZD							
BOILING WATER	HOT WATER	CHILLED WATER						
1654	-	180³						
-	57	-						
12	-	17						
18	-	23						
	100							
1000								
220-240VAC 50Hz								
1800	-	200						
1	0 amp 3 pin plug and fle	х						
	R1/2 (BSPM)							
-	-	50						
175	-	250						
460	-	430						
405	-	320						

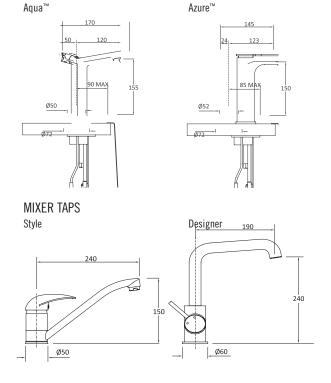
Boiling Water Unit only Aqua	Part No
Boiling Water Unit only Azure	Part No
Boiling/hot water unit only Aqua	Part No
Boiling/hot water unit only Azure	Part No
Slave chiller only	Part No
Aqua sink-free and extension kit	Part No
Azure sink-free and extension kit	Part No
Azure base sink-free and extension kit	Part No

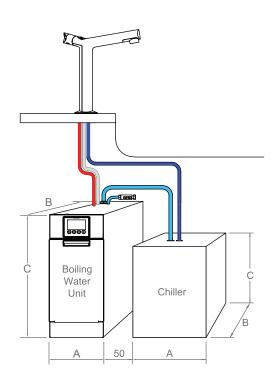
743005F		
743105F		
	UBW	C-125
	317	7453
	319	9042
	319	9047

7430054SR		
7431054DR		
	UBWC-125	
	317453	
	319042	
	319047	

¹ 170ml boiling water cups / 200ml chilled water glasses. ² Measured at 1m horizontally from a closed cupboard at bench height. ³ Incoming cold water temperature 17-17.5°C, ambient temperature of 21.1°C. ⁴ Incoming cold water temperature 30-31°C, Rheem 165 cups, Zip 155 cups, Billi 133 cups for 92°C delivery temperature. In real world conditions with incoming cold water temperature 17-17.5°C, Rheem delivers 120cups, Zip delivers 98 cups, Billi delivers 86 cups.

DISPENSING TAPS



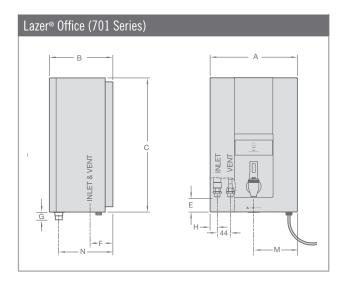


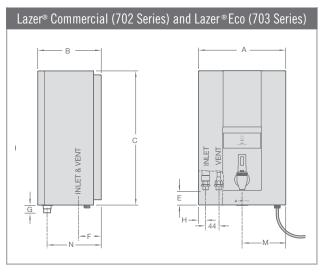
RHEEM LAZER® SERIES PRODUCT DATA

		ER® ICE		LAZER® ECO			CO	LAZER® MMERC	7			
White		70103W-AU	70105W-AU	70303W-AU	70305W-AU	70307W-AU	70207W-AU	70210W-AU	70215W-AU	70225W-AU	70240W-AU	
Stainless Steel		70103S-AU	70105S-AU				70207S-AU	70210S-AU	70215S-AU	70225S-AU	70240S-AU	
Capacity	Litres	3	5	3	5	7.5	7.5	10	15	25	40	
Delivery — Initial	Litres	3.5	6	3.5	6	8.5	8.5	11	17	27	42	
	Cups*	20	35	20	35	50	50	60	90	150	250	
Recovery	L/hr	17.5	21	17.5	21	21	21	21	21	33	41	
- Cups per hour	Cups*	100	134	100	134	134	134	134	134	201	256	
Weight empty	kg	6	8	6	8	9	9	10	15	17	19	
Weight full	kg	10	15	10	15	19	19	22	34	47	67	
Min water pressure	kPa	50	50	50	50	50	50	50	75	75	100	
Max water pressure	kPa	1000	1000	1000	1000	1000	1000	1000	1000	1000	1000	
Element Rating @ 240V	kW	1.8	2.4	1.8	2.4	2.4	2.4	2.4	2.4	3.6	4.6	
Electrical connections				Supplied with	10 amp 3 pin p	ug and flex Hard			Hard	wired		
Plumbing connections					1/2" BSP							
DIMENSIONS (MM)												
A		283	336	283	336	336	336	336	336	336	490	
В		206**	240**	158	191	191	191	191	191	299	333	
С		435	465	435	465	515	515	615	515	721	615	
D		_	_	228	261	261	261	261	261	369	403	
E		65	65	40	40	40	65	65	65	65	65	
F		70**	70**	45	45	45	45	45	45	45	45	
G		30	30	44	44	44	58	58	58	58	58	
Н		20	20	23	23	23	23	23	23	23	23	
M		142	167	142	167	168	168	168	168	168	245	
N		174**	208**	213	246	246	246	246	246	354	388	
ACCESSORIES		PART NO.										
Lazer Eco Retrofit Mounting	g Bracket	-	-	318961	318962	-	-	-	_	-	-	
Safety Tap		-	-	319069			319068					
5 Micron Remote Filter Kit						31732	27					

^{*}Cup size 170ml

Calculations based on incoming water temperature of 18°C





^{**}Includes 25mm for supplied backing plate

THE RHEEM **ADVANTAGE**



We take the science of boiling water seriously

The Rheem range of boiling water units is designed to provide the best solution to our customers' needs, whether it's in the boardroom, office or commercial kitchen.

Our reputation has been built on consistently providing customers with reliable, sophisticated and functional boiling water products. Our commitment to innovative and well-designed products starts with our Australian research and development team.

We have developed quality, functional and cost-effective products that also demonstrate our commitment to economic and environmental responsibility.

All specifications contained in this reference guide are subject to change without notice. Please check the specifications are current at the time of ordering or building to incorporate the appliance. All information is current at the time of publication (February 2019) but may change without notice.

WARRANTY*

MAXI[™] Boiling Water Appliance

2-year warranty on parts and labour 5 years for the tank.

Lazer® Office

2-year warranty on parts and labour 5 years for the tank.

Lazer® Eco

2-year warranty on parts and labour 5 years for the tank.

Lazer® Commercial

2-year warranty on parts and labour 5 years for the tank.

 $^{{}^{*}\}text{Conditions}$ apply. For full terms and conditions please contact Rheem or see Owner's Guide and Installation Instructions, available at www.rheem.com.au



ISO 9001 Lic. QEC 14766



