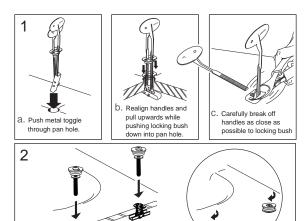
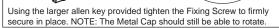
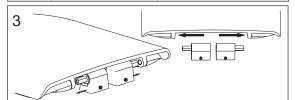
Soft close & Non-soft close Blind Fixing Hinge

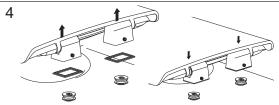
Installation Instructions







Insert Left & Right Hinge Block fully into holes in seat. Ensure the grub screw fixing hole is at the back.



Position Hinge Buffers on the base of each Hinge Block. Lower seat & hinge block assembly onto each Metal Cap.



Adjust seat to desired position. Firmly tighten Grub Screw using the smaller allen key provided . Ensure the Hinge Blocks pull down firmly onto Pan.

Leaflet No. 300 522~C

Manufactured and Distributed for GWAIL

ABN 15 055 964 380

GPO Box 1411, Brisbane 4001