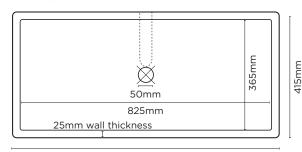




Trough Basin

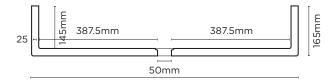
The high strength concrete sink is sculptural and silky smooth. Like many in the Nood Collection, this piece is nostalgic in its reference and contemporary in presentation.

PLAN VIEW



875mm

SECTION VIEW



AVAILABLE COLOURS



SPECIFICATIONS

MATERIAL UHP Concrete

FINISH Matte / Low Sheen

WEIGHT 29.5kg (65lbs)

DIMENSIONS L875mm x W415mm x H165mm

(L34.44in x W16.33in x H6.49in)

BOWL CAPACITY 42L (11gal)

TAP HOLE N/A
OVERFLOW N/A

AVAILABLE

WASTE RQD 40m Waste not provided

WARRANTY 24 months
WASTE HOLE SIZE 50mm
WALL THICKNESS 25mm

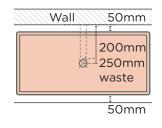
OPTIONS Surface Mount

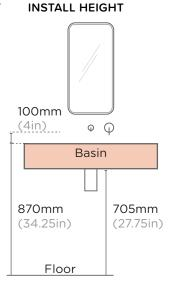
WALL HANG RQD N/A

All dimensions are estimate. We suggest waiting until receiving Nood basins before cutting holes in cabinetry items. Colours of concrete may vary slightly.

SUGGESTED TAP / FAUCET POSITION & LENGTH

SURFACE MOUNTED BASIN





Trough Basin VANITY LAYOUTS



