Nero

ECCO WALL MIXER

SPECIFICATION

PRODUCT CODE YSW3013-07A

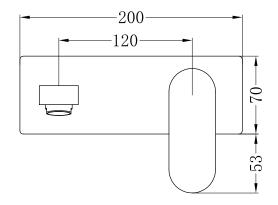
WELS RATING 5 STAR 6L/MIN

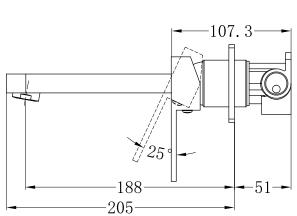
WATERMARK LICENSE WM-060073

TEMPERATURE RATING MIN 1°C-MAX 75°C

PRESSURE RATING MIN 150KPa-MAX 500KPa

FINISH





 $\label{lem:decomposition} \mbox{Dimensions are nominal measurements only}.$



CHROME

NR301307aCH

BRU NR3

BRUSHED NICKEL NR301307aBN



MATTE BLACK

NR301307aMB

WHITE CHROME NR301307aCW

MAINTENANCE AND CARE

All surfaces should be cleaned with mild liquid detergent or soap and water.

Do not use cream cleaners or citrus based cleaning products, as they are abrasive.

Use of unsuitable cleaning agents may damage the surface. Any damage caused in this way will not be covered by warranty

PACKING INCLUDES

- 1x mixer body
- 1x spout
- 1x plate
- 1x handle
- 1x installation kit



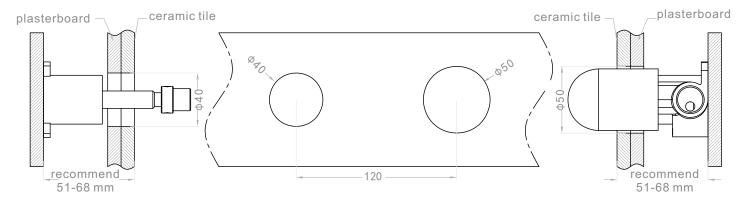




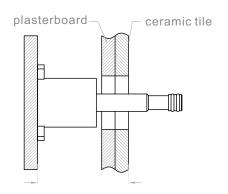
Versions: 2021.11

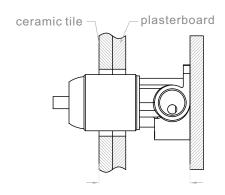


Installation Instruction

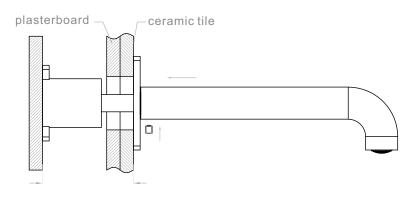


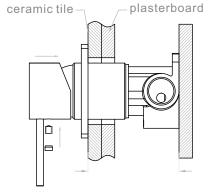
- 1. Fix body on noggin and ensure installation depth is 51-68mm from noggin to ceramic tile.
- 2. Connect cold water hose and hot water hose and conduct water pressure test for leakage.
- 3.Install plasterboard and ceramic tile after drilling a φ 50 and a φ 40 hole according to above picture.





4. Remove the plastic sleeve, grub screw and water testing plug.





5. Install washer, plate, spout and handle.