Caroma[®] Seats

CI/SfE	3		
	(74.1)	gЗ	
Date			
	Februar	y 2015	

Supersedes all previous issues

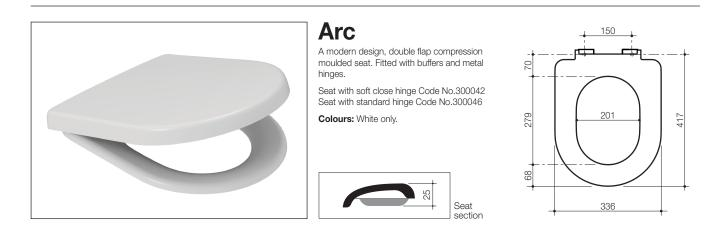




Caroma

PAN AND SEAT COMBINATIONS March 2015

												SB	EAT												"	LEGEND:	
	grd	əsol	+lainercial+		lßi		SC			esolO i													ompact		+	Toggle/Bolt Pack for blind fixing	 405144
PAN	Arc Stand	Arc Soft C	oO nolsvA	nolsvA SolO ffoS	Caravelle Caravelle	-Saravelle ⁺	Caravelle	insloO	Contura	fto2 9du)	*əxuləQ	Junior	Liano	Metro	o2 II IsqO	Pedigree I	Profile	Stirling	Standard	Trident	Trident Sc	'1seat'	Urbane C	Vintage	*	Adaptor Kit to suit Leda type pans	301050
Cameo			•	•	•	>	>									•	•		•	•	•	•					
Caravelle			•	•	>	>	>				•					•	•	_	•	•	•	•			> 	Ideal	
Concorde			•	•	>	>	>				>					•	•	_	•	>	>	>					
Contura									>																•		
Cube										>															1		
Flex					>																						
Junior												>															
Leda					•	•	•				•					•	•		•	•	•	•]		
Liano	•	•											>														
Metro														>													
Opal			>	>	•	•	•								•	•	•	>	•	•	>				[]		
Opal II															>												
Profile			>	>	•	•	•								-	•	>		•	•	•	•					
Retro			•	•	•	>	>				>				-	•	>		•	>	>	>					
Trident			•	•	•	>	>				>				-	•	•		•	>	>	•					
Urbane	~	>											•														
Urbane Compact																							>]		
Vintage			•	•	•	•	•									•	•		•	•	•			>]		



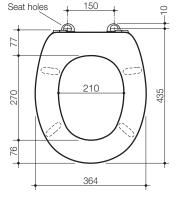


Avalon Commercial

A medium weight compression moulded seat in double flap style. Buffers on seat and flap with fully adjustable stainless steel hinges.

Code No.320027 Colours: White only.

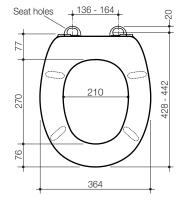




Avalon Soft Close

A medium weight compression motioded seat in double flap style. Buffers on seat and flap with fully adjustable stainless steel hinges. Code No.320029

Colours: White only.





Caravelle

A medium weight seat of contemporary design. Thermoplastic thick section moulding with unique snap-on detachable seat for ease of cleaning and the ultimate in hygiene. Fully adjustable pan fittings.

Seat

section

Seat with soft close plastic hinge Code No.254003W Seat with standard plastic hinge Code No.254002W / 254002I

Seat with soft close stainless steel hinge Code No.254001W

Colours: White or Ivory.



120-170 (Plastic hinge) (Stainless steel hinge) (Stainless steel hinge) (220 (Stainless steel hinge) (Stainless steel hinge) (Stainless steel hinge) (Stainless steel hinge)

Caroma **Seat Range**



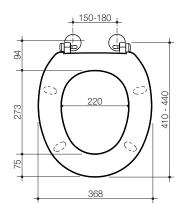
Caravelle Care & Accessible Applications

A specialised seat available in single or double flap versions designed for persons with ambulant disabilities. Featuring solid stainless steel hinges, rotatable buffers for extra stability during sideways transfers. Blind fixing standard.

Single flap version Code No.254007 Double flap version Code No.254008

Colours: White, Anthracite Grey or Sorrento Blue.







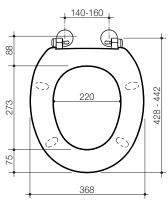
Caravelle Commercial

A medium weight seat with robust metal hinges and fully adjustable blind fixing. Available as standard close with stainless steel hinges.

Double flap version Code No.254006W Single flap version Code No.254017B

Colours: White or Black







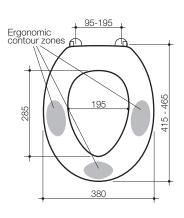
Colani **Accessible Applications**

A specialised single flap seat designed for persons with ambulant disabilities. Features die cast metal hinges and heavy duty solid axle hinge, plus rotatable buffers for extra stability during sideways transport. Blind fixing standard.

Single flap version Code No.813010. Double flap version Code No.813100.

Colours: White, Anthracite Grey or Sorrento Blue







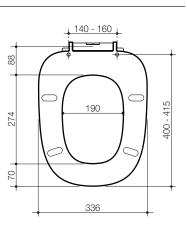
Contura

A quality solid section compression moulded toilet seat, fitted with buffers and metal hinges. Suitable for the Contura pan only.

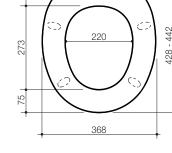
Code No.300045

Colours: White only.





Sales Offices in all States.

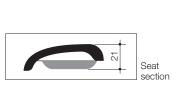


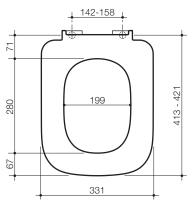


Cube

A quality solid-section compression moulded soft close seat. Fitted with buffers and metal hinges. Suitable for the Cube pan only. Code No.300024

Colours: White only.







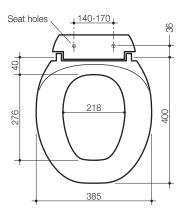
Deluxe

A modern light weight double flap seat, thermo plastic moulded with fully adjustable pan fittings. Code No.301101

Adaptor kit to suite Leda type pans Code No.301050.

Colours: White or Ivory.





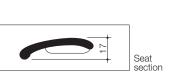


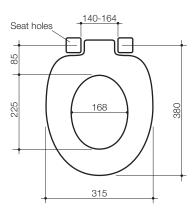
Junior

Code No.301030

A single flap solid section injection moulded seat to suit the Junior pan only.

Colours: White or Black.







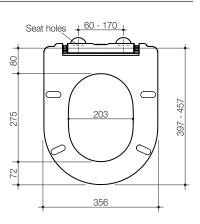
Liano

A double flap soft close seat with contemporary style and sharp symmetrical lines. Quick release hinges for easy removal and thorough clean. Made from quality solid-section compression moulded Urea Formaldehyde (a hard and dense material).

Code No.300040

Colours: White only.





Caroma Seat Range



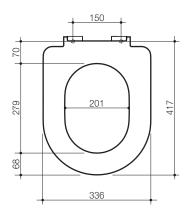
Metro - Wall Faced Pans

A quality solid-section compression moulded Urea Formaldehyde seat (which is a hard and dense material).

Seat with soft close hinge Code No.300028 Seat with standard hinge Code No.300029 Single flap version Code No.300041

Colours: White only.







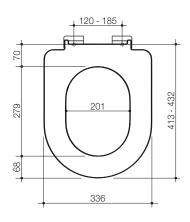
Metro - Wall Hung Pans

A quality solid-section compression moulded Urea Formaldehyde seat (which is a hard and dense material).

Seat with soft close hinge Code No.813007 Single flap version Code No.300041

Colours: White only.







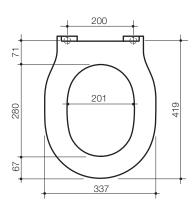
Opal II

A quality solid-section compression moulded soft close seat. Fitted with buffers and metal hinges. Suits Opal II pan only.

Double flap with soft close hinge Code No.300030 Single flap with soft close hinge Code No.300038

 $\label{eq:colours:White only.} \textbf{Colours:} \ \textbf{White only.}$





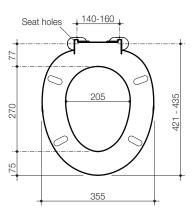


Pedigree II

A premium, heavy weight compression moulded seat in double flap style with flat underside. Buffers on seat and flap reduce noise on impact. Standard hinge with matte chrome fully adjustable fittings. Blind fixing standard.

Seat with soft close hinge Code No.320040 Seat with standard hinge Code No.320020 Colours: White only.

Seat section

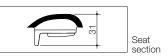


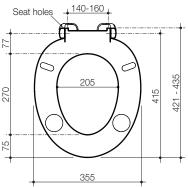


Pedigree II Care

A specialised single flap seat designed for persons with ambulant disabilities. Features die cast metal hinges and heavy duty solid axle hinge, plus rotatable buffers for extra stability during sideways transport. Blind fixing standard.

Colours: White, Anthracite Grey or Sorrento Blue.







Profile

Suitable for the Cameo, Caravelle, Concorde, Leda, Opal, Trident and Vintage pans. Ideal for the Profile and Retro pans.

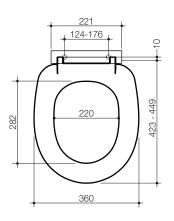
Seat with standard hinge Code No.300015 Seat with soft close plastic connector hinge Code No.300016 Seat with soft close chrome hinge Code No.300017

Colours: White only.



Seat

section

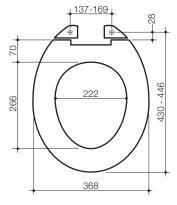




Standard

A light weight, thermoplastic moulded double flap economy seat with adjustable pan fittings. Code No.301106

Colours: White or Black.

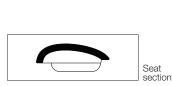


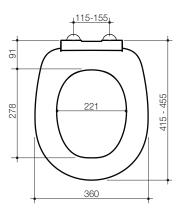


Stirling

A modern seat with all the trimmings, complete with a soft close snap-on detachable hinge for ease of cleaning and the ultimate in hygiene. Code No.350020

Colours: White only.





Caroma Seat Range



Trident

A unique snap-on detachable medium weight seat designed for easy cleaning and the ultimate in hygiene. Fully adjustable pan fittings.

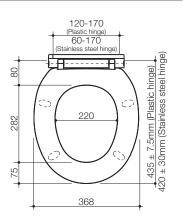
Seat with soft close quick release plastic hinge Code No.254012W

Seat with soft close quick release stainless steel hinge Code No.254010W

Seat with standard close quick release hinge Code No.301104W / 301104I

Colours: White or Ivory.





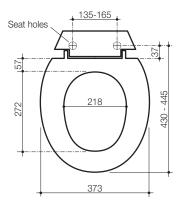


Uniseat

A modern, light weight double flap seat, thermo plastic and fully adjustable pan fittings.

Code No.301111 Colours: White or Ivory.







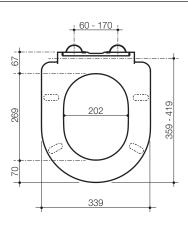
Urbane Compact

A double flap soft close seat with quick release hinges for easy removal and thorough clean. Made for the Urbane wall hung pan only. Code No.300047

0000110.000047

Colours: White only.





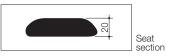


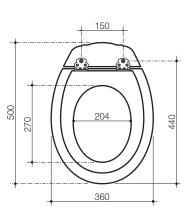
Vintage

A premium, double flap solid wooden seat in Natural Jarrah with a clear polymer seal. Available with gold plated or chrome hinges. The recommended seat to be used with the Caroma Vintage toilet suite.

Seat with gold plated hinges Code No.301110 Seat with chrome plated hinges Code No.301115

Colours: Natural Jarrah with gold or chrome plated hinges.







Pressalit 2000

A seat for general purpose applications with smooth contours for user comfort and ease of cleaning.

Seat with standard hinge Code No.816000 Seat with blind fixing hinge Code No.816100

Colours: White only.

