EVERHARD SPEC PACK PRODUCT INFO | IMAGES | DRAWINGS

PRODUCT

Nugleam 35L Soft Close Laundry Unit

EI CODE 71S02

BRAND Nugleam





Interior Products Drainage Solutions

Environmental

Civil & Commercial



SPEC PACK LAUNDRY COLLECTION



SPEC SHEET

NUGLEAM 35L SOFT CLOSE LAUNDRY UNIT

PRODUCT CODE:

71S02

FEATURES:

- / 35L Bowl with centre taphole
- / 304 Stainless Steel Bowl with 25mm internal corner radius
- / 90mm Stainless Steel basket waste
- / 0.8mm galvanised steel white powder coated unit
- Pre-punched washing machine hose holes to conceal washing machine drainage hose and taps
- Reversible soft close door with finger pull functionality, full overlay design and internal floor

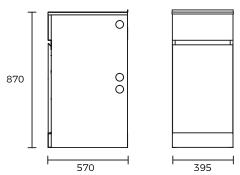
OVERALL DIMENSIONS:

395 W x 870 H x 570mm D

WARRANTY:

25 years





Disclaimer: All measurement are in millimetres and are solely for reference purposes. Colours have been reproduced with as much accuracy as possible. Any changes resulting from technical advance of design or colour may be made without prior notice. Tapware, accessories and appliances are for illustration purposes only. Further information on warranties is available at www.everhard.com.au



Interior Products Drainage Solutions

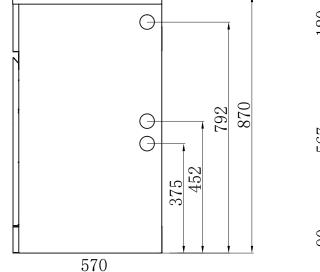
Environmental

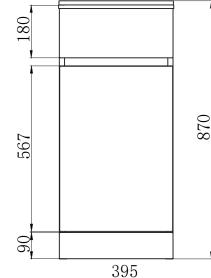
Civil & Commercial

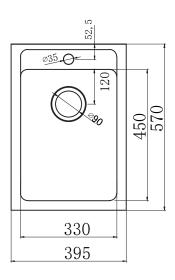
SPEC PACK LAUNDRY COLLECTION



PRODUCT DRAWING









Interior Products Drainage Solutions

Environmental

Civil & Commercial