

### **SPECIFICATIONS**

# **RUSH**

### **RUSH WALL BASIN SET 180MM**

PRODUCT CODE: RU785 CHR FINISH: **CHROME** WELS: 5 STAR - 6.0 LT/MIN

#### INFORMATION:

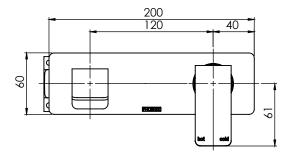
MATERIAL: **BRASS** MIN 1° - MAX 75° TEMPERATURE RATING: PRESSURE RATING: MIN 150 kPa -MAX 500 kPa

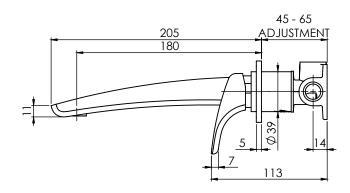


AVAILABLE IN:



FOR MORE INFORMATION VISIT www.phoenixtapware.com.au















PLEASE CLICK HERE TO VIEW FULL WARRANTY

03 9780 4200



## **RUSH**

## RUSH WALL BASIN SET 180MM

PRODUCT CODE:

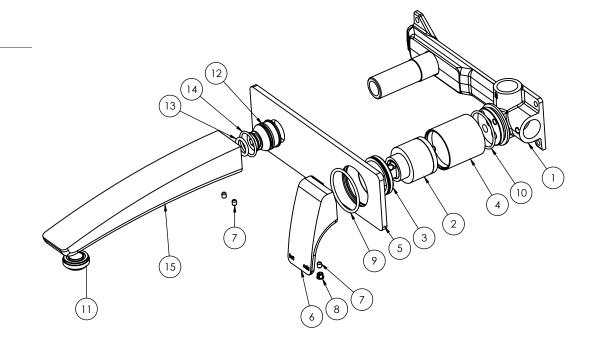
FINISH: WELS:

RU785 CHR CHROME 5 STAR - 6,0 LT/MIN



#### **PARTS LIST**

- I. WALL BREACH
- 2. 35MM CARTRIDGE
- 3. LOCKNUT DOME
- 4. MIXER SLEEVE
- 5. BACKPLATE
- 6. MIXER HANDLE
- 7. GRUB SCREW M4X5MM
- 8. SCREW CAP
- **9.** O-RING 38X2.5MM
- 10. O-RING 33X2.0MM
- $\hbox{\bf II.} A \hbox{\bf ERATOR}$
- 12. SPOUT ADAPTER
- 13. O-RING 13X2.6MM
- 14. O-RING 21X1.9MM
- **15.** SPOUT 180MM
- 16. SCREW



### MAINTENANCE AND CARE:

- All surfaces should be cleaned with mild liquid detergent or soap and water.
- Do not use cream cleaners or citrus based cleaning products, as they are abrasive.
- Use of unsuitable cleaning agents may damage the surface.
  Any damage caused in this way will not be covered by warranty.

#### PACKAGING INCLUDES

- I x Wall basin set 180mm
- I x Installation kit
- I x Installation instructions
- I x Warranty card

PLEASE CLICK HERE TO VIEW FULL WARRANTY