



GLOSS

SHOWER / BATH DIVERTER MIXER

PRODUCT CODE:GS791 CHRFINISH:CHROMEWELS:N/A

INFORMATION:

MATERIAL:

TEMPERATURE RATING:

MIN 1° - MAX 75°

PRESSURE RATING:

MIN 150 kPa
MAX 500 kPa

CONSUMER UNIT:

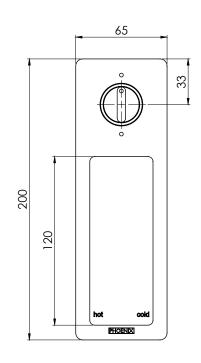
SIZE:	L 220MM ×W 140MM
	× H 70MM
GROSS WEIGHT:	2 KG
BARCODE EAN-13:	9 320594 012 946

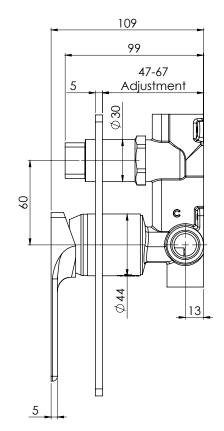


AVAILABLE IN:



FOR MORE INFORMATION VISIT www.phoenixtapware.com.au















PLEASE $\underline{\text{CLICK}}$ HERE TO VIEW FULL WARRANTY

While we aim to ensure the specifications shown are correct at time of printing, Phoenix Tapware reserves the right to make modifications without prior notice. Always use the physical product measurements for mark-ups and roughing-in as the line drawing shown may differ from the actual product over time. All measurements are shown in millimetres.





GLOSS

SHOWER / BATH DIVERTER MIXER

PRODUCT CODE:

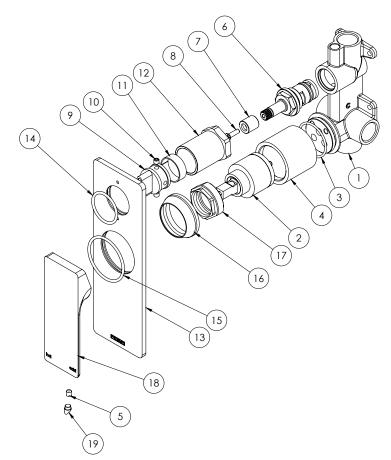
FINISH: WELS:

GS791 CHR CHROME N/A



PARTS LIST

- I. DIVERTER MIXER BODY
- 2.35MM CARTRIDGE
- 3. O-RING 33X2.0MM
- 4. MIXER SLEEVE
- 5. GRUB SCREW M5X6
- 6. BRASS DIVERTER CARTRIDGE
- 7. ROTARY DIVERTER SPINDLE ADAPTER
- 8. SCREW
- 9. ROTARY DIVERTER BUTTON
- 10. GRUB SCREW M5X5
- II. NYON BEARING
- 12. ROTARY DIVERTER SLEEVE
- 13. BACK PLATE
- 14. O-RING 29X2.5MM
- 15. O-RING 43X2.5MM
- 16. MIXER DOME
- 17. LOCK NUT M37X1.5MM
- 18. MIXER HANDLE
- 19. RUBBER SCREW CAP



MAINTENANCE AND CARE:

- All surfaces should be cleaned with mild liquid detergent or soap and water.
- Do not use cream cleaners or citrus based cleaning products, as they are abrasive.
- Use of unsuitable cleaning agents may damage the surface.
 Any damage caused in this way will not be covered by warranty.

PACKAGING INCLUDES

- I x Shower/ bath diverter mixer
- I x Installation kit
- I x Installation instructions
- I x Warranty card

PLEASE $\underline{\text{CLICK}}$ HERE TO VIEW FULL WARRANTY