

VIVID

BARCODE EAN-13:

WALL BATH OUTLET 250MM CURVED

PRODUCT CODE: FINISH: WELS:	V253 CHR CHROME N/A
INFORMATION:	
MATERIAL:	BRASS
TEMPERATURE RATING:	MIN 1° - MAX 75°
PRESSURE RATING:	MIN 150 kPa - MAX 500 kPa
CONSUMER UNIT:	
SIZE:	L 270MM × W 90MM × H 40MM
GROSS WEIGHT:	0.4 KG

9 320594 011 284

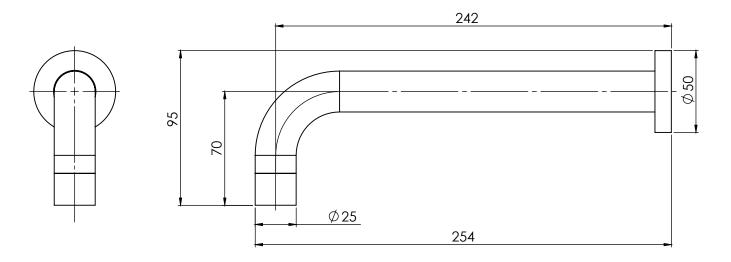
SPECIFICATIONS



AVAILABLE IN:



FOR MORE INFORMATION VISIT www.phoenixtapware.com.au





While we aim to ensure the specifications shown are correct at time of printing. Phoenix Tapware reserves the right to make modifications without prior notice. Always use the physical product measurements for mark-ups and roughing-in as the line drawing shown may differ from the actual product over time. All measurements are shown in millimetres. PLEASE <u>CLICK HERE</u> TO VIEW FULL WARRANTY

www.phoenixtapware.com.au 03 9780 4200




WALL BATH OUTLET 250MM CURVED

SPECIFICATIONS

PRODUCT CODE: FINISH: WELS:

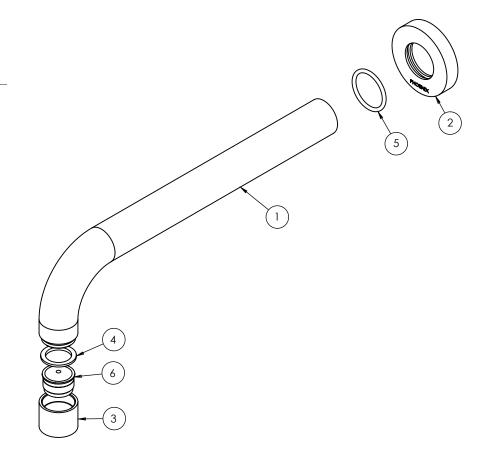
VIVID

V253 CHR CHROME N/A



PARTS LIST

- SPOUT 250MM
 BACKPLATE
 AERATOR RETAINER
 AERATOR GASKET
 O-RING 25X2.5MM
- 6. AERATOR MAX FLOW



MAINTENANCE AND CARE:

- All surfaces should be cleaned with mild liquid detergent or soap and water.
- Do not use cream cleaners or citrus based cleaning products, as they are abrasive.
- Use of unsuitable cleaning agents may damage the surface. Any damage caused in this way will not be covered by warranty.

PACKAGING INCLUDES

- I × Wall bath outlet 250mm
- I × Installation instructions
- I × Warranty card

PLEASE CLICK HERE TO VIEW FULL WARRANTY

While we aim to ensure the specifications shown are correct at time of printing, Phoenix Tapware reserves the right to make modifications without prior notice. Always use the physical product measurements for mark-ups and roughing-in as the line drawing shown may differ from the actual product over time. All measurements are shown in millimetres.