



## **VIVID PIN LEVER**

# BASIN SET SWIVEL SQUARELINE OUTLET

PRODUCT CODE:VP100 CHRFINISH:CHROMEWELS:5 STAR - 5.5 LT/MIN

INFORMATION:

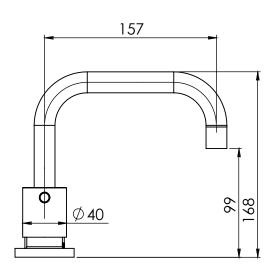
TEMPERATURE RATING: MIN 1° - MAX 75°
PRESSURE RATING: MIN 150 kPa - MAX 500 kPa

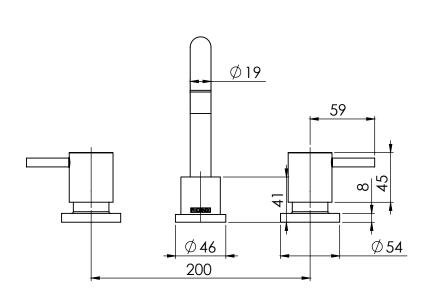


AVAILABLE IN:



FOR MORE INFORMATION VISIT www.phoenixtapware.com.au













PLEASE <u>CLICK HERE</u> TO VIEW FULL WARRANTY



### **VIVID PIN LEVER**

## BASIN SET SWIVEL SQUARELINE OUTLET

PRODUCT CODE:

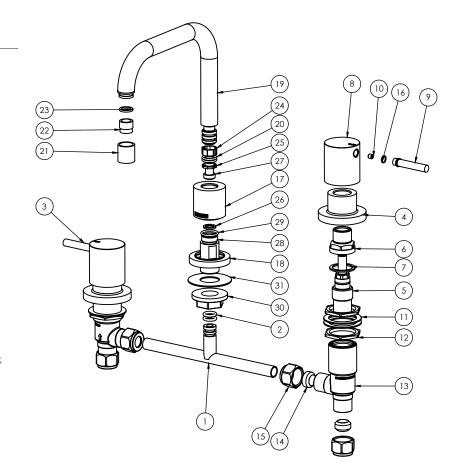
FINISH: WELS:

VP100 CHR CHROME 5 STAR - 5.5 LT/MIN



#### PARTS LIST

- I. BASINT-PIECE
- 2. O-RING 10X2.75MM
- 3. PIN LEVERTOP SUBASSY
- 4. TAP FLANGE
- 5.74MM CARTRIDGE
- 6. BONNET
- 7. FIBER WASHER
- 8. HANDLE BODY
- 9. PIN LEVER
- 10. GRUB SCREW M5X5
- II. BODY WASHER
- 12. BASIN NUT
- 13. TAP BODY
- 14. CONNECTOR
- 15. T-PIECE LOCKNUT
- 16. O-RING 65X1.0MM
- 17. BASIN FLANGE 18. DRESS RING
- 18. DRESS R 19. SPOUT
- 20. O-RING 13X2.0MM
- 21. RETAINER
- 22. AERATOR
- 23. GASKET
- 24. SPOUT BEARING LARGE
- 25. SPOUT BEARING SMALL
- **26.** SPOUT RETAINER WASHER
- 27. SPOUR RETAINER SCREW28. OUTLET TAIL
- 29. O-RING 16X2MM
- 30. LOCKNUT PLASTIC
- 31. NYLON WASHER



### MAINTENANCE AND CARE:

- All surfaces should be cleaned with mild liquid detergent or soap and water.
- Do not use cream cleaners or citrus based cleaning products, as they are abrasive.
- Use of unsuitable cleaning agents may damage the surface.
   Any damage caused in this way will not be covered by warranty.

#### PACKAGING INCLUDES

- I × Basin T-piece
- I × Spout
- I x Basin tap assembly
- I × Installation kit
- I x Installation instructions
- I x Warranty card

PLEASE  $\underline{\text{CLICK HERE}}$  TO VIEW FULL WARRANTY