


VIVID SLIMLINE

WALL BASIN MIXER SET 230MM

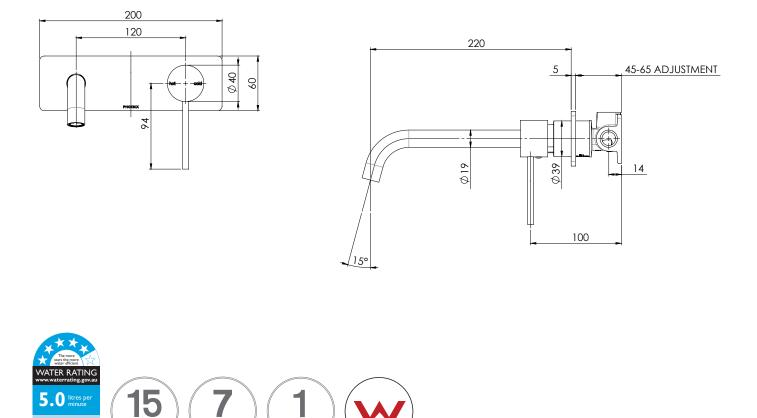
PRODUCT CODE: FINISH: WELS:	VS7830-10 MATTE BLACK 5 STAR - 5.0 LT/MIN
INFORMATION:	
TEMPERATURE RATING:	MIN 1° - MAX 75°
PRESSURE RATING:	MIN 150 kPa - MAX 500 kPa





FOR MORE INFORMATION VISIT www.phoenixtapware.com.au

SPECIFICATIONS



While we aim to ensure the specifications shown are correct at time of printing, Phoenix Tapware reserves the right to make modifications without prior notice. Always use the physical product measurements for mark-ups and roughing-in as the line drawing shown may differ from the actual product over time. All measurements are shown in millimetres. Some colours may vary across product types due to differing construction materials. Printed images are a representation only and the colour or finish may vary from the actual product.

EAR WARRANT

EAR WARRANT

PLEASE CLICK HERE TO VIEW FULL WARRANTY

www.phoenixtapware.com.au 03 9780 4200

th AS/NZS 64

Licence No. 0133

AR WARRANT



SPECIFICATIONS

WALL BASIN MIXER SET 230MM

PRODUCT CODE: FINISH: WELS:

PARTS LIST

BACK PLATE
O-RING 39X2.5
AERATOR

8. SCREW CAP

WALL MIXER BREACH
MIXER BODY
MIXER LOCKNUT

7. GRUB SCREW M5X5

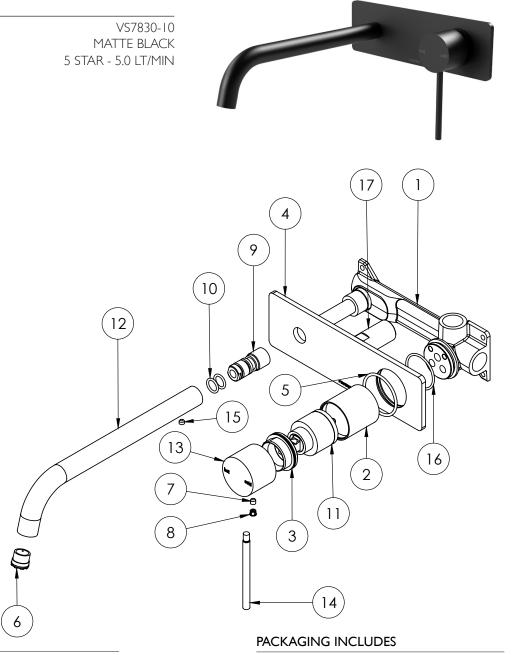
I 2. CURVED SPOUT 230MMI 3. MIXER HANDLEI 4. PIN LEVER

15. GRUB SCREW M5X4 **16.** O-RING 33X2.0

17. MIXER SETTEST CAP

9. SPOUT ADAPTOR 10. O-RING 11X2.0 11. 35MM CARTRIDGE

VIVID SLIMLINE



MAINTENANCE AND CARE:

- All surfaces should be cleaned with mild liquid detergent or soap and water.
- Do not use cream cleaners or citrus based cleaning products, as they are abrasive.
- Use of unsuitable cleaning agents may damage the surface. Any damage caused in this way will not be covered by warranty.

- I x Wall basin set 230mm curved

- I × Installation kit
- I × Installation instructions
- I × Warranty card

PLEASE CLICK HERE TO VIEW FULL WARRANTY

While we aim to ensure the specifications shown are correct at time of printing. Phoenix Tapware reserves the right to make modifications without prior notice. Always use the physical product measurements for mark-ups and roughing-in as the line drawing shown may differ from the actual product over time. All measurements are shown in millimetres. Some colours may vary across product types due to differing construction materials. Printed images are a representation only and the colour or finish may vary from the actual product.

www.phoenixtapware.com.au 03 9780 4200