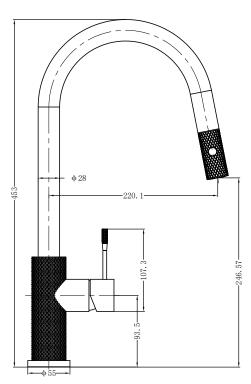


# Opal Pull Out Sink Mixer











#### **SPECIFICATION**

PRODUCT CODE YSW2519-08

WELS RATING 5Star 5L/Min

WATERMARK LICENSE WM-060073

TEMPERATURE RATING Min 1°C -Max 75°C

PERSSURE RATING Min 150KPa-Max 500Kpa

#### **AVAILABLE FINISH**



**GRAPHITE** 

NR251908GR



**BRUSHED NICKEL** 

NR251908BN



BRUSHED BRONZE

NR251908BZ



BRUSHED GOLD

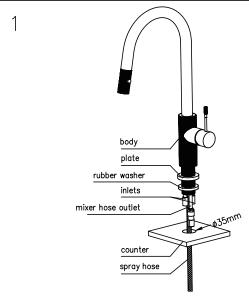
NR251908BG

## MAINTENANCE AND CARE

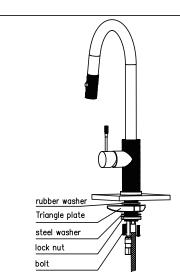
All surfaces should be cleaned with mild liquid detergent or soap and water. Do not use cream cleaners or citrus based cleaning products, as they are abrasive. Use of unsuitable cleaning agents may damage the surface. Any damage caused in this way will not be covered by warranty

### PACKING INCLUDES

- -1x sink mixer
- -1x triangular support
- -1x counter weight
- -1x hose tail
- -2x flexible hose
- -1x threaded pipe kit
- -1x allen key



Use a 35mm hole saw cut a hole through the counter. Remove the lock nut, triangle plate, steel washer. Feed spray hose through the hole and position the mixer over the hole.



2

Slide the rubber washer , triangle plate and steel washer and lock nut over spray hose ,srew onto thread pipe. Tighten the lock nut firmly and then tighten the 2 bolts on the lock nut firmly as well.

